ZPOE26

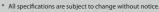
24 Port 10/100M + 2 Port GbE Combo 380W PoE Switch

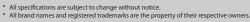


- Providing 24 10/100Mbps switching ports and 2* gigabit combo (UTP/SFP) ports
- Fully support 15.4W per each port(IEEE 802.3af)
- Support 30W per port within 360W power budget (IEEE 802.3at)
- 17.3 inch case with holders for rack mount
- Smart plug & play
- Internal power supply
- 1-Year Warranty

Hardware Specifications

Standards	• IEEE 802.3 10BaseT • IEEE 802.3u 100BaseTX/100BaseFX • IEEE 802.3ab 1000Base-T, IEEE 802.3z 1000Base-SX/LX • IEEE 802.1x, back pressure for Half-duplex and for Full-duplex mode • IEEE 802.3af (class 3 / class 2 / class 1) • IEEE 802.3at
Number of Ports	24 10/100BaseT with RJ-45 Connector with 2 combo RJ45/SFP
Data Transfer Rate	Ethernet: 10Mbps/Half-Duplex, 20Mbps/Full-Duplex Fast Ethernet: 100Mbps/Half-Duplex, 200Mbps/Full-Duplex Gigabit: 2000Mbps/Full- duplex
Features	 MAC address table: 4K Buffer memory: 2.75M bits Broadcast storm control Store & forward operation Non-blocking & Non-head-of-line blocking full-wire speed forwarding All ports support Auto-MDIX function
Filtering/Forwarding Rates	• 1000Mbps/1488,000ppsolation • 100Mbps/148,800pps • 10Mbps/14,880pps
Transmission Media	• 10BaseT Cat. 3, 4, 5 UTP/STP, up to 100 m • 100BaseTX Cat. 5 UTP/STP, up to 100 m • 1000Base T, Cat. 5 UTP/STP, up to 100 m
Led Indicators	Per Port: • (TX): Link/Act, PoE Per Unit: • Power
Power Specification	Input Power Input: 90~260V/AC, 50~60Hz UL Safety Power consumption Power Consumption: 380 Watts Output PoE Standard: IEEE 802.3af/at Power over Ethernet PSE PoE Power Output: Per Port 56V DC, 15.4 Watts (802.3af) or Max 30 Watts (802.3at) Power Pin Assignment: 1/2(+), 3/6(-) Power Budget: Max. 360 Watts PD classification identity PoE over current protection PoE circuit sorting protection
Dimensions	Product: 440 x 320 x 44 mm (L x W x H) Box: 515 x 440 x 110 mm (L x W x H)
Weight	Net Weight: 3.7Kg Gross Weight: 5.3Kg
Environmental Specification	Power Cord Product CD User Manual Rack-mount Holders
Certifications	FCC Class A, CE





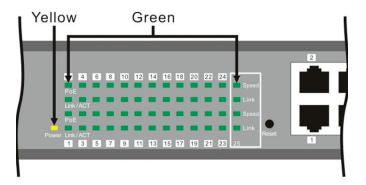


ZPOE26

24 Port 10/100M + 2 Port GbE Combo 380W PoE Switch

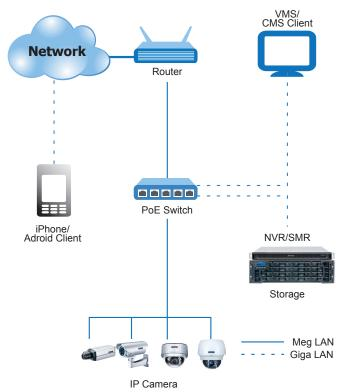
Front Panel





LED	Status	Description
Dawer	On	Power is on
Power	Off	Power is off
	On	Port is for connection.
LINK/AC	Off	No connection.
	Flashing	Data is transmitting or receiving
D-F	On	Port is linked to Power Device
PoE	Off	No Power Device is connected

Application



Real Panel



Ordering Information

Part Number	Description
ZPOE26-0030	24 port 10/100Mbps + 2 port GbE combo(UTP/SFP) 380W PoE switch, US power cord
ZPOE26-8B30	24 port 10/100Mbps + 2 port GbE combo(UTP/SFP) 380W PoE switch, UK+EU power cord

