Surveon New 2 MP Camera Series Introduction

Application Notes



Surveon's latest 2 megapixel professional cameras, built-in with the new image processing engine and the superior features such as PTZ, IP67, and IK10, deliver excellent image quality in both indoor and outdoor applications. The industrial-grade components and other advanced functions including auto WDR, H.264 high profile, ROI video cropping, and enhanced 2D/3D noise reduction, the new cameras offer good choices for professional applications such as retail, restaurant, SMB, school, and intelligent building for the megapixel surveillance trend in the mainstream markets.

New Professional 2MP Cameras: CAM2311SC, CAM4311S2, CAM4321LV, CAM4351R2, CAM4361LV, CAM5321S4, CAM5330SZ.

New features:

1. Sony Exmor 2M sensor, Low Lux Sensitivity improve





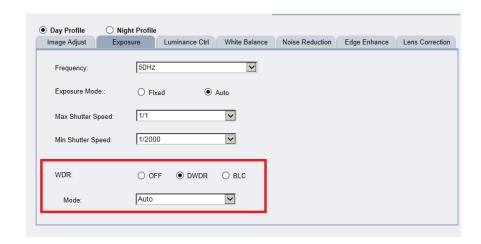
Conventional

Surveon

2. Smart WDR technology

Auto detects the lux distributed condition to enable / disable the WDR function automatically.

The setup path: Settings > Video&Audio > Image appearance > Advanced > Exposure > WDR > Mode



Functionality Demonstrations



Disable WDR in auto mode Keep true color

Disable WDR in auto mode

Keep the low lux quality

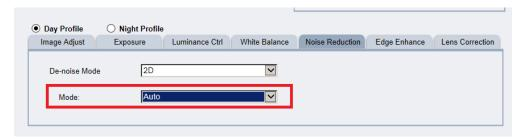
Enable WDR in auto mode

Have details even in backlit

3. Smart Denoise Technology

Surveon cameras can auto detect the lux level to dynamically adjust the Denoise Value to fit the day / night changes.

The setup path: Settings > Video& Audio> Image appearance > Advanced > Noise Reduction > Mode









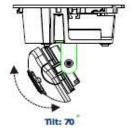
Conventional

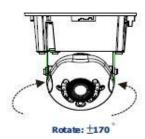
4. Easy installation, 3 Axis rotation in dome series camera.

(CAM4311S2, CAM4321LV, CAM4351R2, CAM4361LV)

- 3 Axis rotation to fit any angle of view. (Pan 340°, Tilt 70°, Rotate 170°)
- Vari-Focal lens, Build-in IR LED
- Cable in, Compact Size, Easy Mounting



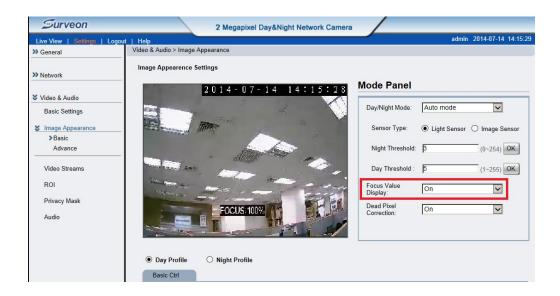




5. Focus Assist Value

The Focus Assist Value helps installers to adjust camera focus more easily to fit all kinds of environments.

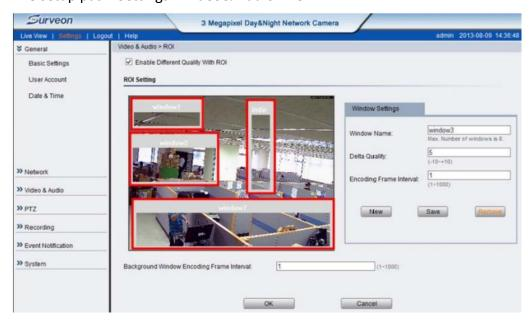
The setup path: Settings > Video& Audio > Image appearance > Basic > Focus Value Display



6. ROI encoding

The ROI technology, 8 independent regions in 1 image, means 8 different image qualities can be set in 1 image. Set the less important regions to lower qualities and focus only on the important ones. ROI can be further defined to different qualities and sizes to meet your demands.

The setup path: Settings > Video& Audio > ROI

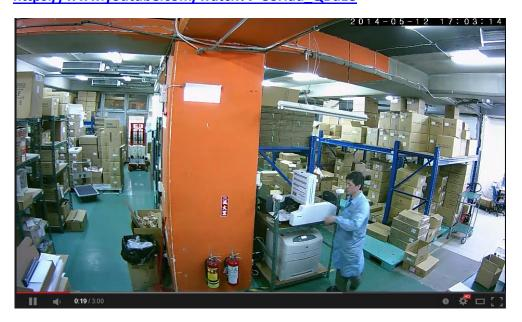


Demo video:

● Surveon CAM4311S2 2MP Indoor Lab Low light - 10 LUX https://www.youtube.com/watch?v=1r0iw_c-GZE



 Surveon CAM4311S2 2MP Indoor Warehouse https://www.youtube.com/watch?v=5SHad_QBdE8



Surveon CAM2311SC 2MP Indoor Warehouse https://www.youtube.com/watch?v=Tf7F4Rr717w



Comparison snapshot:

Low light Comparison



2MP series cameras from other brands



Surveon CAM4361RV-2

Night mode comparison



2MP series cameras from other brands



Surveon CAM4361LV-2